State of New Hampshire MANUAL

for the

GENERAL COURT

1985

No. 49

PUBLISHED BY THE DEPARTMENT OF STATE

WILLIAM M. GARDNER Secretary of State

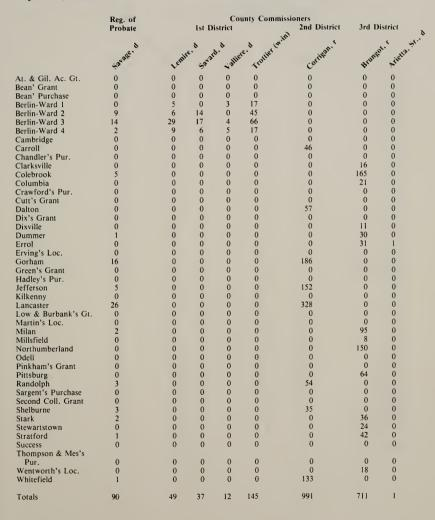
ROBERT P. AMBROSE Deputy Secretary of State

Edited by CHRISTOPHER MORGAN

Compiled by KAREN H. LADD

Concord, New Hampshire 1985

COOS COUNTY Republican Sept. 11, 1984



GRAFTON COUNTY Republican Sept. 11, 1984

	Sheriff	Attorney	Treasurer		Register of
					Deeds
					111.
	Ash."	Eames. 1	11225	." Stiegler	.H. Woods.
	<i>F</i> .	\$30°	H.	Str	40
Alexandria	42	38	20	16	40
Ashland	116	105	27	96	114
Bath	85	88	18	75	83
Benton	13	8	4	9	11
Bethlehem	88	76	16	69	91
Bridgewater	58	55	32	24	59
Bristol	158	151	82	65	155
Campton	139	130	60	73	135
Canaan	134	133	56	57	131
Dorchester	38	34	17	21	39
Easton	20 13	20	1	17	20
Ellsworth Enfield	102	12 100	4 40	8	13
Franconia	65	61	21	51	100
Grafton	28			42	67
Groton	28 15	28	12	17 7	29
Hanover	188	14 182	39		12
Haverhill	341	330	39 49	117 315	191 330
Hebron	37	34	16	18	37
Holderness	171	159	68	98	165
Landaff	27	24	3	23	26
Lebanon-Ward 1	129	130	18	23 93	127
Lebanon-Ward 2	134	126	48	72	134
Lebanon-Ward 3	206	208	61	105	208
Lincoln	56	54	16	36	57
Lisbon	74	69	3	77	74
Littleton	210	186	53	156	224
Livermore	0	0	0	0	0
Lyman	20	19	ĭ	18	20
Lyme	82	80	22	49	83
Monroe	108	106	20	88	104
Orange	21	22	6	14	22
Orford	0	0	Ő	0	
Piermont	60	60	10	54	61
Plymouth	311	292	135	165	308
Rumney	122	106	52	59	117
Sugar Hill	39	36	13	24	37
Thornton	82	75	28	47	78
Warren	54	46	8	38	49
Waterville Valley	12	13	7	4	12
Wentworth	43	33	4	23	39
Woodstock	35	31	10	21	34
Totals	3676	3474	1117	2361	3636

GRAFTON COUNTY Republican Sept. 11, 1984

	Reg. of Probate	1st District	County Comn 2nd District		District
		Campion	. ° .	Ander	on. S.
	Widder. t	Cant. Corcort	Snell. I	Ander	Bradley.
Alexandria	35	0	0	24	14
Ashland	112	0	0	63	52
Bath	89	0	87	0	0
Benton	11	0	12	0	0
Bethlehem	85	0	89	0	0
Bridgewater	56	0	0	41	17
Bristol	157	0	0	128	32
Campton	134	0	0	60	84
Canaan	122	0	0	0	0
Dorchester	34	0	0	5	0
Easton Ellsworth	20 13	0	19	0	0
Ensworth	96	0	0	5	6 0
Franconia	66	0	67	0	0
Grafton	28	0	0	0	0
Groton	13	0	0	9	6
Hanover	189	0	0	0	0
Haverhill	343	ŏ	330	ŏ	ŏ
Hebron	37	ŏ	0	25	12
Holderness	161	õ	ö	101	68
Landaff	26	0	28	0	0
Lebanon-Ward 1	123	2	0	0	0
Lebanon-Ward 2	128	0	0	0	0
Lebanon-Ward 3	201	1	0	0	0
Lincoln	54	0	0	11	47
Lisbon	76	0	77	0	0
Littleton	222	0	232	0	0
Livermore	0	0	0	0	0
Lyman	19	0	19	0	0
Lyme	80	4	0	0	0
Monroe	111	0	108	0	0
Orange Orford	19 0	0	0	0	0
Piermont	63	03	0	0	0 0
Plymouth	301	0	0	226	102
Rumney	108	0	0	52	72
Sugar Hill	36	õ	39	0	0
Thornton	74	0	0	12	75
Warren	50	ŏ	ŏ	27	18
Waterville Valley	12	ŏ	ŏ	6	5
Wentworth	33	ŏ	ŏ	19	21
Woodstock	30	0	0	11	26
Totals	3567	10	1107	826	657

.....

HILLSBOROUGH COUNTY Republican Sept. 11, 1984

			Sherif	ŕ		Attorney	Trea	asurer
								Nettonough.d
		4		κ.		8 8		ugh
	Dure	ties Floo	d. f O'FIN	n. ^r Cole.	d Murphy	Gaggeon, d	witter.	. Donot
	Dur	Floc	o't''	Cole	Mur	Gast	With	Met
Amherst	101	518	140	0	0	0	677	0
Antrim	39	181	24	0	0	0	181	0
Bedford Bennington	611 25	312 74	139 12	1 0	15 0	4	961	0
Brookline	23	42	12	0	0	4	80 56	0
Deering		105	6	ő	ŏ	0	98	0
Francestown	21	142	6	0	0	ī	135	Õ
Goffstown	506	248	152	0	0	0	831	0
Greenfield	25	38	4	0	0	0	54	0
Greenville Hancock	27 41	39 89	26 31	0	0	0	71 144	0 0
Hillsborough	44	335	42	0	0	0	336	0
Hollis	51	184	77	ŏ	Ő	0	309	õ
Hudson	111	256	110	0	0	0	390	0
Litchfield	80	33	23	0	2	1	107	0
Lyndeborough Manchester-Ward 1	8 655	48 150	13 73	03	0	0	54	0
Manchester-Ward 2	423	104	62	1	3 2	2 0	706 503	3 0
Manchester-Ward 3	271	54	37	2	0	1	276	1
Manchester-Ward 4	202	32	44	0	Õ	0	228	ò
Manchester-Ward 5	124	18	23	0	0	0	129	0
Manchester-Ward 6	187	73	30	0	4	1	222	0
Manchester-Ward 7 Manchester-Ward 8	163 266	32 67	15 30	0 0	0	0 0	160 289	0 0
Manchester-Ward 9	136	48	28	ő	0	0	173	0
Manchester-Ward 10	227	84	40	Ő	õ	0	288	0
Manchester-Ward 11	155	12	17	0	1	Õ	128	Õ
Manchester-Ward 12	216	39	26	0	2	0	211	0
Mason Merrimack	6 233	27 271	15 115	0	0	0	37	0
Milford	233 73	2/1 268	74	0	03	0	502 360	0
Mont Vernon	11	81	24	0	0	0	99	0
Nashua-Ward 1	53	116	56	Õ	Ő	Ő	186	ŏ
Nashua-Ward 2	69	64	39	0	0	0	124	0
Nashua-Ward 3	55	84	57	0	0	0	143	0
Nashua-Ward 4 Nashua-Ward 5	36 50	17 37	36 40	0	0	0	56 90	0
Nashua-Ward 6	31	56	36	0	0	0	73	0
Nashua-Ward 7	43	55	17	ŏ	0	1	89	0
Nashua-Ward 8	39	46	30	0	0	0	88	0
Nashua-Ward 9	43	49	37	0	0	0	101	0
New Boston New Ipswich	68	171	50	0	0	1	237	0
Pelham	48 58	68 100	50 42	0	0	3	137 171	0
Peterborough	84	254	49	0	0	0	293	ó
Sharon	11	11	6	õ	Ő	Ő	22	õ
Temple	14	54	15	0	0	0	62	0
Weare	67	188	74	0	5	2	273	0
Wilton Windsor	26 0	67 9	27 0	0	0	1	101	0
Windson	0	9	0	0	0	0	7	0
Totals	5863	5450	2132	7	37	25	11048	5


Register of **Probate**

HILLSBOROUGH COUNTY Republican Sept. 11, 1984

				Register	of riobald			
				8		Grandma	8	
		< 8		n	8		Sour S	> >
	rd.		20	N 8		dma	, site.	ant.
	Rivard.	Vergas, o	Cote. Jee	Crailer d	Davis. 0	Gran	Nallais.	Patent.d
Amherst	329	252	0	0	0	0	0	0
Antrim	129	41	Ő	ŏ	ŏ	ő	õ	õ
Bedford	637	333	1	1	i	0	2	Ō
Bennington	47	26	0	0	2	0	0	0
Brookline	24	26	0	0	1	2	0	0
Deering	58	22	0	0	0	0	0	0
Francestown	80	32	0	0	0	0	0	0
Goffstown	560	288	0	0	0	0	0	0
Greenfield	22	24	0	0	0	0	0	0
Greenville	53	16	0	0	3	0	0	0
Hancock	105	26	0	0	0	0	0	0
Hillsborough	194 139	115 124	0	0	0	0	0	0
Hollis Hudson	248	124	0	1	0	1	0	0
Litchfield	68	42	0	0	0	1	0	0
Lyndeborough	25	28	0	0	0	0	0	0
Manchester-Ward 1	400	391	0	1	Ő	0	2	0
Manchester-Ward 2	332	238	Ő	i	0	Ő	0	2
Manchester-Ward 3	174	161	õ	ò	ĩ	1	Ő	õ
Manchester-Ward 4	150	110	ŏ	Ő	0	ò	Ő	õ
Manchester-Ward 5	83	76	0	0	Ō	0	Ō	0
Manchester-Ward 6	183	97	0	0	0	0	0	0
Manchester-Ward 7	120	67	0	1	0	0	0	0
Manchester-Ward 8	241	120	0	0	0	0	0	0
Manchester-Ward 9	132	75	0	0	0	0	0	0
Manchester-Ward 10	195	152	0	0	0	0	0	0
Manchester-Ward 11	120	47	0	0	0	0	0	0
Manchester-Ward 12	172	79	0	0	0	0	1	0
Mason	11	20	0	0	1	0	0	0
Merrimack Milford	308 223	204 107	0	0	8	0	0	0
Mont Vernon	223 55	42	0	0	0	0	0	0
Nashua-Ward I	72	42	0	0	0	0	0	0
Nashua-Ward 2	57	68	0	0	0	0	0	0
Nashua-Ward 3	106	48	0	0	Ő	0	0	ő
Nashua-Ward 4	44	20	Ő	õ	õ	õ	Ő	ŏ
Nashua-Ward 5	48	50	Ő	õ	ŏ	õ	Ō	0
Nashua-Ward 6	72	23	0	0	Ō	0	0	0
Nashua-Ward 7	39	53	0	0	0	0	0	0
Nashua-Ward 8	40	52	0	0	0	1	0	0
Nashua-Ward 9	76	33	0	0	0	0	0	0
New Boston	112	113	0	0	1	0	0	0
New Ipswich	61	58	0	0	1	0	1	0
Pelham	123	51	0	0	0	1	0	0
Peterborough	211	52	0	0	0	0	0	0
Sharon	15	8	0	0	0	0	0	0
Temple Weare	41 125	16 138	0	0	0	0	0	0
Wilton	76	22	0	0	5	0	0	0
Windsor	5	0	0	0	0	0	0	0
		U	0	0	0	0	0	U
Totals	6940	4423	1	5	24	7	6	2

HILLSBOROUGH COUNTY Republican Sept. 11, 1984

	Regi	ster of E	leeds	
	Machin	Beaud	ain. d	8
	. Do		3*	•
	N.a.	Bear	Gat	
Amherst	688	0	0	
Antrim	191	0	0	
Bedford	1001	0	1	
Bennington	87	0	0	
Brookline	62 97	0	0 0	
Deering Francestown	139	0	0	
Goffstown	890	0	0	
Greenfield	57	0	ŏ	
Greenville	78	Ō	0	
Hancock	148	0	0	
Hillsborough	354	0	0	
Hollis	326	0	0	
Hudson	413	0	0	
Litchfield	120	0	0	
Lyndeborough	59	0	0	
Manchester-Ward 1	772	0	0	
Manchester-Ward 2 Manchester-Ward 3	534 258	0	1	
Manchester-Ward 4	236	0	0	
Manchester-Ward 5	138	ŏ	ŏ	
Manchester-Ward 6	252	õ	ĩ	
Manchester-Ward 7	161	õ	Ō	
Manchester-Ward 8	314	0	0	
Manchester-Ward 9	190	0	0	
Manchester-Ward 10	306	0	0	
Manchester-Ward 11	144	0	0	
Manchester-Ward 12	240	1	0	
Mason	41	0	0	
Merrimack Milford	554 380	0	0	
Mont Vernon	103	0	0	
Nashua-Ward 1	208	ő	0	
Nashua-Ward 2	151	0	0	
Nashua-Ward 3	176	Õ	õ	
Nashua-Ward 4	67	0	0	
Nashua-Ward 5	103	0	0	
Nashua-Ward 6	95	0	0	
Nashua-Ward 7	112	0	0	
Nashua-Ward 8	111	0	0	
Nashua-Ward 9	111	0	0	
New Boston New Ipswich	245 144	0	0	
Pelham	186	0	õ	
Peterborough	314	0	0	
Sharon	24	Ő	ő	
Temple	71	ő	Ő	
Weare	299	0	Ō	
Wilton	115	0	0	
Windsor	8	0	0	
Totals	11873	1	3	
Totals	110/3	1	3	



County Commissioners

MERRIMACK COUNTY Republican Sept. 11, 1984

	St	neriff	Attorney	Treasurer	Deeds	Probate
	8.5 9					
		St. Smith.	Johnson.	Carroll, 5 97		× .
	<i>N</i> .	ith.	allinst	arrow	Guaya	Fraset
	2	Su	20	Co.	Gu	¥.
Allenstown	35	63	97	97	95	95
Andover			107	100	110	106
Boscawen	21	227	195	200	210	202
Bow	111	343	413	422	430	433
Bradford	65	195	237	234	250	233
Canterbury	28	109	118	116	125	119
Chichester	30	83	96	92	100	100
Concord-Ward A	21	138	125	134	138	133
Concord-Ward B	57	186	198	211	216	209
Concord-Ward C	63	215	235	244	256	244
Concord-Ward D	48	160	178	184	196	192
Concord-Ward E	49	109	130	145	142	144
Concord-Ward F	59	280	298	311	325	307
Concord-Ward G	64	235	272	266	274	272
Concord-Ward H	93	216	274	275	286	278
Danbury	12	65	63	62	69	64
Dunbarton	39	131	160	161	161	161
Epsom	74	138	211	197	202	200
Franklin-Ward 1	25	178	171	173	184	177
Franklin-Ward 2	18	93	98	99	99	98
Franklin-Ward 3	30	164	159	159	166	161
Henniker	61	261	269	268	291	279
Hill	5	34	29	31	35	34
Hooksett	216	456	631	628	634	629
Hopkinton	37	350	340	344	357	350
Loudon	77	83	142	145	144	147
Newbury	20	84	99	95	101	97
New London	91	223	319	318	325	321
Northfield	44	136	162	164	172	166
Pembroke	51	191	229	239	237	227
Pittsfield	85	116	181	178	187	197
Salisbury	8	93	92	93	92	94
Sutton	11	46	58	60	61	60
Warner	44	290	293	296	315	306
Webster	23	119	128	123	129	124
Wilmot	9	46	49	46	49	50
Totals	1733	5963	6856	6916	7163	7009

Reg. of

Reg. of

MERRIMACK COUNTY Republican Sept. 11, 1984

	County Commissioners								
			1st	District			2nd District	3rd District	
		. Mello	< <			wachrite	8		
			pnell.		, washi		sr. o Andrews. f	Spanning. 1 97	
	Dean	×	ant i	et. Puto.	× .	urt. Sth	5. Star	dine	
	-0311	D ^r	will .	-sho.	, ash	* acri	adre	aan	
	Q.	4.	84	Æ.	*	4.	¥.	~~~~~~~~~~~~~~~~~~~~~~~~~~~~~~~~~~~~~~	
Allenstown	0	0	0	0	0	0	U	97	
Andover	0	0	0	0	0	0	105	0	
Boscawen	0	0	0	0	0	0	188	0	
Bow	0	0	0	0	0	0	0	424	
Bradford	0	0	0	0	0	0	0	264	
Canterbury	0	0	0	0	0	0	119	0	
Chichester	0	0	0	0	0	0	95	0	
Concord-Ward A	27	47	40	19	20	1	0	0	
Concord-Ward B	78	67	22	55	28	0	0	0	
Concord-Ward C	49	124	36	27	43	0	0	0	
Concord-Ward D	44	58	28	35	40	0	0	0	
Concord-Ward E	28	48	46	23	19	0	0	0	
Concord-Ward F	85	129	54	40	29	0	0	0	
Concord-Ward G	65	101	66	31	29	0	0	0	
Concord-Ward H	98	73	42	49	44	0	0	0	
Danbury	0	0	0	0	0	0	67	0	
Dunbarton	Ő	õ	õ	Ő	Ō	Ō	0	153	
Epsom	õ	ŏ	ŏ	õ	õ	Ō	õ	198	
Franklin-Ward 1	õ	õ	ŏ	Ő	õ	õ	179	0	
Franklin-Ward 2	ő	õ	õ	ŏ	õ	õ	98	Ő	
Franklin-Ward 3	Ő	ŏ	õ	ŏ	Ő	õ	165	Ő	
Henniker	ŏ	ŏ	ŏ	ŏ	ő	ŏ	0	292	
Hill	ŏ	ŏ	Ő	ŏ	ŏ	ŏ	34	0	
Hooksett	ő	ő	ŏ	õ	Ő	ŏ	0	646	
Hopkinton	ŏ	ŏ	Ő	ŏ	Ő	õ	ŏ	363	
Loudon	0	Ő	0	0	0	ő	142	0	
Newbury	ő	0	0	0	0	ŏ	0	97	
New London	0	0	0	0	0	Ő	326	0	
Northfield	0	0	0	0	0	0	158	0	
Pembroke	0	0		0	0	0	0	224	
Pittsfield	0	0	0 0	0	0	0	0	188	
	0	0	0	0	0	0	94		
Salisbury	0	0	0	0	0	0	94 0	0 61	
Sutton						0			
Warner	0	0	0	0	0		0	310	
Webster	0	0	0	0	0	0	127	0	
Wilmot	0	0	0	0	0	0	52	0	
Totals	474	647	334	279	252	1	1949	3317	

ROCKINGHAM COUNTY Republican Sept. 11, 1984

		Sheriff				Atto	rney		Treasurer
		son. Super				iness."			r.d Chandler.
		ron.	5 5	5	8	thes a	. · · · · ·	.0	a. dier.
	Ropi	inon	. Cetter		-chu	mess.	Gillis. d	*en?o	Chat
Atkinson	10	92	153		107	93	0	0	209
Auburn	27	46	151		53	147	0	0	214
Brentwood	18	24	122		90	60	0	0	133
Candia	46	62	171		93	170	0	0	267
Chester	22	58	181		135	97	0	0	243
Danville	7	56	107		70	75	0	0	148
Deerfield	34	71	150		94	129	0	0	217
Derry	76	246	456		253	443	0	0	641
East Kingston	8	18	53		43	32	0	0	71
Epping	35	41	148		114	80	0	0	197
Exeter	152	153	722		468	517	0	0	846
Fremont	28	33	146		84	97	0	4	176
Greenland	21	12	221		96	132	0	0	230
Hampstead	15	128	125		125	118	0	0	237
Hampton	262	35	593		423	351	0	0	724
Hampton Falls	35	16	130		62	90	0	0	152
Kensington	11	15	75		46	53	0	0	84
Kingston	15	65	345		193	193	0	0	354
Londonderry	63	241	378		350	272	0	0	624
New Castle	11	6	100		30	72	0	0	102
Newfields	5	20	59		19	58	0	1	68
Newington	9	7	70		19	53	0	0	64
Newmarket	26	40	128		42	150	0	0	180
Newton	8	58	115		85	79	0	0	138
North Hampton	32	24	274		142	148	0	0	282
Northwood	47	62	156		91	164	0	0	251
Nottingham	13	44	108		65	77	0	2	144
Plaistow	16	194	172		171	120	0	0	270
Portsmouth-Ward 1	8	13	117		37	62	1	0	103
Portsmouth-Ward 2	16	18	184		63	111	0	0	174
Portsmouth-Ward 3	13	13	133		50	90	0	0	128
Portsmouth-Ward 4	21	18	159		57	101	0	0	158
Portsmouth-Ward 5	15	21	275		87	162	0	0	227
Raymond	47	77	261		123	225	0	1	346
Rye	42	11	387		128	264	0	1	390
Salem	97	287	327		345	269	0	0	568
Sandown	10	80	79		99	51	0	0	143
Seabrook	50	28	212		113	122	0	0	205
South Hampton	2	7	33		23	19	0	0	38
Stratham	29	22	239		55	239	0	0	260 199
Windham	34	69	107		83	118	0	0	199
Totals	1436	2531	8122		4826	5903	1	9	10205

ROCKINGHAM COUNTY Republican Sept. 11, 1984

	Reg. of	Reg. of			County Commissioners			
	Deeds	Probate	1st D	District	8	2nd Dist	rict	3rd District
						8		
	nd.'	10.		<u><</u>	M	10.	×	s s
	Holland	Howard.	Bridle	جزایت	oth. Str. 6 Gree	onto. d Row	e. " Wilson	Barka
	Ŷ	N.	\$.	N .	G	đ.	4.	\$u.
Atkinson	220	213	0	0	80	95	40	0
Auburn	221	223	0	0	29	23	185	0
Brentwood Candia	149 275	149 271	0	0	7	92	70	0
Chester	215	246	0	0	59	33 40	257 150	0
Danville	156	151	0	ő	51	40 69	39	0
Deerfield	241	223	0	ŏ	11	49	191	0
Derry	713	676	0	ŏ	0	0	0	731
East Kingston	75	73	65	ŏ	ŏ	ŏ	ő	0
Epping	208	203	0	ŏ	15	100	101	ŏ
Exeter	941	917	ŏ	ŏ	71	596	403	ŏ
Fremont	187	182	õ	õ	28	93	75	ŏ
Greenland	237	233	225	1	0	0	0	õ
Hampstead	255	242	0	0	109	75	62	0
Hampton	793	773	679	9	0	0	0	0
Hampton Falls	170	168	133	0	0	0	0	0
Kensington	98	93	75	0	0	0	0	0
Kingston	374	368	0	0	34	237	139	0
Londonderry	660	644	0	0	0	0	0	644
New Castle	114	110	106	0	0	0	0	0
Newfields	76	75	0	0	5	42	36	0
Newington	72	71	63	0	0	0	0	0
Newmarket	182	178	0	0	17	130	50	0
Newton	150	147	134	1	0	0	0	0
North Hampton	301	297	252	0	0	0	0	0
Northwood Nottingham	260	249	0	0	13	142	111	0
Plaistow	150 287	148 278	0	0	14	91	55	0
Portsmouth-Ward 1	107	103	90	1	63 0	171 0	92 0	0
Portsmouth-Ward 2	192	183	174	0	0	0	0	0
Portsmouth-Ward 3	192	129	174	0	0	0	0	0
Portsmouth-Ward 4	169	166	154	2	0	ő	0	ŏ
Portsmouth-Ward 5	258	247	227	õ	0	ŏ	ő	ŏ
Raymond	364	364	0	ŏ	25	146	207	ŏ
Rye	411	406	372	ő	0	0	0	ŏ
Salem	632	596	0	õ	Ő	õ	ŏ	570
Sandown	154	148	Ō	Ō	117	18	35	0
Seabrook	231	218	209	Ō	0	0	0	0
South Hampton	39	40	39	0	0	0	Ō	0
Stratham	276	261	238	0	0	0	0	0
Windham	212	205	0	0	0	0	0	210
Totals	10996	10667	3363	14	757	2242	2298	2155
i ordis	10770	10007	3303	14	131	2242	2290	2155

STRAFFORD COUNTY Republican Sept. 11, 1984

	Sh	eriff	Attorney	Treasurer	R	eg. of D	eeds	Reg. of	Probate
		pangh. d	8				Taylor. d		
		augh.	¥., 3	Crocco.r	Grond	a	Taylor. d	Hebe	1. ^f Ogden, d
		as Heil.	Ser. Soldati.	CEOCCU.	rono	North	ation	Aebe	and and a start of the start of
	C.	0	÷.		G.	4.	N.		
Barrington	52	11	9	193	0	0	5	174	3
Dover-Ward 1	31	13	/	184	1	16	7	152	10
Dover-Ward 2	22	14	0	108	3	10	0	91	1
Dover-Ward 3	28	29	4	178	3	11	5	160	4
Dover-Ward 4	36	22	3	205	6	8	9	169	14
Dover-Ward 5	23	10	6	224	2	10	10	181	13
Dover-Ward 6	26	22	8	161	3	27	0	128	4
Durham	23	5	8	334	3	0	5	308	6
Farmington	87	2	0	147	0	0	4	134	1
Lee	6	1	0	121	1	1	1	109	3
Madbury	14	0	1	65	0	0	4	49	4
Middleton	27	0	9	21	5	2	0	18	2
Milton	45	1	2	117	0	0	3	112	0
New Durham	57	1	7	107	I	0	6	109	3
Rochester-Ward 1	73	1	9	158	1	3	9	147	3
Rochester-Ward 2	90	7	14	176	1	3	20	154	7
Rochester-Ward 3	43	5	7	121	1	1	10	115	1
Rochester-Ward 4	65	2	9	104	1	3	3	100	4
Rochester-Ward 5	65	5	7	166	1	2	7	154	4
Rollinsford	39	8	2	61	0	1	27	62	4
Somersworth-Ward 1	17	7	4	63	0	2	8	58	1
Somersworth-Ward 2	11	6	6	46	0	0	i	44	0
Somersworth-Ward 3	8	7	3	37	1	0	4	34	1
Somersworth-Ward 4	4	7	õ	31	Ó	1	0	27	0
Somersworth-Ward 5	5	2	ĩ	13	õ	ò	ĩ	14	0
Strafford	54	õ	i	124	ő	ŏ	3	122	2
onunoru	54	Ū			Ŭ	Ū			-
Totals	951	188	127	3265	34	101	152	2925	95

STRAFFORD COUNTY Republican Sept. 11, 1984

County Commissioners

		۰.	<	Dumont	8	8	8 8
	ding	lint	`_`	nont	,	Jar	an erge
	Fielding	Herlins	Ross	Dun	d Flanagar	d	Roberge, o
Barrington	149	163	149	0	0	0	0
Dover-Ward 1	132	177	131	2	1	7	3
Dover-Ward 2	78	106	74	0	0	0	0
Dover-Ward 3	131	199	137	1	2	3	0
Dover-Ward 4	157	220	152	2	0	3	1
Dover-Ward 5	185	231	177	1	2	0	2
Dover-Ward 6	107	166	107	0	1	5	1
Durham	299	322	289	0	0	0	0
Farmington	134	123	137	0	0	0	18
Lee	108	112	108	1	0	0	1
Madbury	50	64	51	0	0	0	0
Middleton	20	14	16	2	0	1	4
Milton	94	79	94	0	0	0	14
New Durham	103	97	99	0	0	0	1
Rochester-Ward 1	135	113	144	5	5	0	8
Rochester-Ward 2	179	121	134	5	3	3	23
Rochester-Ward 3	110	85	103	5	5	4	7
Rochester-Ward 4	114	73	99	1	2	1	16
Rochester-Ward 5	156	130	150	6	6	0	12
Rollinsford	51	66	52	1	2	0	4
Somersworth-Ward 1	61	62	58	0	0	0	0
Somersworth-Ward 2	37	39	37	0	1	0	11
Somersworth-Ward 3	31	37	33	0	0	0	2
Somersworth-Ward 4	18	23	17	0	1	0	3
Somersworth-Ward 5	9	11	10	0	0	0	1
Strafford	117	108	111	0	0	0	0
Totals	2765	2941	2669	32	31	27	132

SULLIVAN COUNTY Republican Sept. 11, 1984

	Sheriff		A	Attorney	Treasurer
	Brun	.o.f Temp	eton." H?	inaway, fenney	Lovey. Sr. 1
Acworth	43	48	28	55	65
Charlestown	95	329	206	207	362
Claremont-Ward 1	109	68	72	109	158
Claremont-Ward 2	304	172	190	294	433
Claremont-Ward 3	121	77	70	133	169
Cornish	39	112	56	92	140
Croydon	38	16	18	33	50
Goshen	38	21	21	36	51
Grantham	70	56	53	68	123
Langdon	18	21	12	22	31
Lempster	116	21	29	89	120
Newport	427	209	212	422	624
Plainfield	29	94	56	69	119
Springfield	44	24	17	41	64
Sunapee	296	212	146	352	501
Unity	57	25	49	30	64
Washington	72	9	29	41	72
Totals	1916	1514	1264	2093	3146

SULLIVAN COUNTY Republican

Sept. 11, 1984

	Reg of		County Commissioners					
	Reg o	of Deeds	Probate	1st I	District	2nd D	istrict	3rd District
					< 8		4	\$
	Ň	n. King.	15.	He.	1115.	1019	. Ialli	ne.
	Austi	Hime	Davis	Clar	r Hollis. d	Maiol	Rastallis.	Stone.
Acworth	15	68	74	68	0	60	0	42
Charlestown	81	322	370	359	0	339	0	338
Claremont-Ward 1	37	141	167	156	0	164	0	156
Claremont-Ward 2	100	375	447	431	0	414	1	394
Claremont-Ward 3	38	152	174	162	0	165	0	153
Cornish	32	115	142	133	1	128	0	134
Croydon	19	37	51	43	0	44	1	37
Goshen	12	45	56	49	0	44	0	45
Grantham	43	86	128	114	0	115	0	111
Langdon	8	28	32	34	0	30	0	32
Lempster	46	70	98	93	0	83	0	80
Newport	159	498	631	527	0	500	20	467
Plainfield	36	85	119	122	0	112	0	113
Springfield	24	41	66	61	0	58	2	60
Sunapee	293	255	479	453	0	452	0	446
Unity	22	58	72	59	0	60	0	59
Washington	24	47	69	65	0	70	0	64
Totals	989	2423	3175	2929	1	2838	24	2731

BELKNAP COUNTY Democratic Sept. 11, 1984

	Sheriff			Attorney				Deeds
	Daire	Gibert.	Druck	er.d	d Fitter	stephen.	Wakeman.J	s
Alton	9	31	0	0	0	4	0	1
Barnstead	17	31	13	79	0	0	2	2
Belmont	21	28	100	26	1	4	0	2
Center Harbor	0	7	10	7	0	0	1	1
Gilford	32	67	63	62	6	17	3	6
Gilmanton	15	18	21	45	0	0	0	1
Laconia-Ward 1	0	0	14	28	0	0	0	0
Laconia-Ward 2	34	27	66	44	0	0	0	4
Laconia-Ward 3	47	32	50	41	6	2	2	5
Laconia-Ward 4	28	18	50	16	1	1	0	1
Laconia-Ward 5	31	20	52	25	3	0	2	6
Laconia-Ward 6	21	30	53	34	5	3	12	11
Meredith	9	21	65	38	0	11	4	6
New Hampton	0	6	32	33	0	1	0	0
Sanbornton	10	14	18	14	2	12	1	4
Tilton	21	23	30	12	0	39	0	2
Totals	295	373	637	504	24	94	27	52

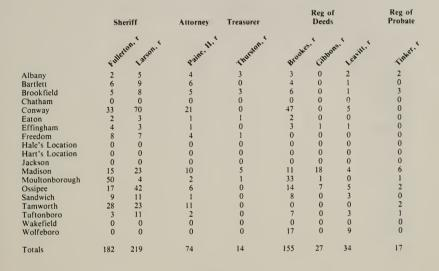
Dec. of

BELKNAP COUNTY Democratic

Sept. 11, 1984

	Reg of	County Commissioners				
	Probate	1st District	2nd District	3rd D	strict	
	6	ya k	< s	,		
	(box	104.	oue.		route	
	Dearborn	Cherlok.	Sprague.	Marsh.	Sederonist. 1	
Alton	0	0	0	0	2	
Barnstead	2	0	0	0	1	
Belmont	1	1	0	0	0	
Center Harbor	1	2	3	0	1	
Gilford	6	1	1	3	5	
Gilmanton	2	3	0	1	4	
Laconia-Ward 1	0	0	0	0	0	
Laconia-Ward 2	1	2	1	3	1	
Laconia-Ward 3	2	1	0	2	0	
Laconia-Ward 4	0	1	1	1	1	
Laconia-Ward 5	9	1	1	2	0	
Laconia-Ward 6	16	11	9	11	3	
Meredith	3	7	20	2	4	
New Hampton	0	0	0	0	1	
Sanbornton	4	2	0	1	1	
Tilton	0	0	1	12	0	
Totals	47	32	37	38	24	

CARROLL COUNTY Democratic Sept. 11, 1984



CARROLL COUNTY Democratic Sept. 11, 1984

	County Commissioners					
	1st District	2nd District	3rd District			
	str.		5.			
	Roberts	Presh?.	Thater. r			
Albany	2	2	2			
Bartlett	0	0	0			
Brookfield	1	1	2 0 2 0			
Chatham	0	0	ō			
Conway	0	0	0			
Eaton	0	0	0			
Effingham	0	i	õ			
Freedom	1	2	ĩ			
Hale's Location	0	ō	0 0			
Hart's Location	0	õ	Ő			
Jackson	0	0	Ő			
Madison	2	4	ĩ			
Moultonborough	1	1	i			
Ossipee	0	i	ò			
Sandwich	0	ò	õ			
Tamworth	0	õ	Ő			
Tuftonboro	ĩ	1	ĭ			
Wakefield	0	Ō	ò			
Wolfeboro	0	0	0			
Totals	8	13	8			